# Revolution.



## Artificial Intelligence.

Thanks to the creation of App HTanalysis it is possible to interface HT last generation instruments with tablets and smartphones. **HTanalysis** is a professional software allowing to display and look at measurements or recordings on your devices then sharing them on HTCloud database.

HTanalysis permits to create professional reports complete with pictures, texts, video and voice notes. Interfacing the instrument with your device's display you can look at a fast and detailed tracking of the recorded quantities on touch-screen.

## With PQA820

- It enables you to display recordings of voltage, current, power, harmonics, THD%, cosphi and frequency.
- It enables you to display all waveforms, vector diagrams and harmonics instantly.
- It enables you to store all recordings into HTCloud database sharing them through mail as well.

# With MacroTestG3 and CombiG2

It enables you to create reports complete with pictures, videos, text and voice notes, store them into HTCloud database and share them through mails.





# Share. Whenever, whatever and wherever.

Install App HTanalysis to avail yourself of **HTCloud** database and **share** measurement results and recordings with your colleagues **from any place on the planet**.





MACROTEST G3

I'm pure technology. **Touch me, please.** 









half time!

Color Touch Screen with icon intuitive graphics







Power measurement



App HTanalysis for iOS™ and Android™



Share. Whenever, whatever and wherever\*



You can enter voice notes. text notes and pictures\*



100% "Made in Italy" technology and quality

- One instrument for all electrical safety tests according to IEC/EN61557-1.
- **Advanced Loop.** Testing of MCBs, fuses and cable sizing.
- **Earth resistance** with 2- or 3-pole **volt-ampere method** in TT, TN and IT systems, non-trip earth loop impedance measurement, stackless earth ground resistance measurement with T2100 (optional). Soil resistivity.
- Measurement of electrical parameters in single phase installations (V, A, W, VAR, VA, PF)

- > RCD testing type A, AC, B with test current up to 10A.\*\*
- **Insulation resistance** measurement.
- **Continuity** measurement of protective conductors.
- Measurement of phase sequence (SEQ) and leakage currents.
- **Measurement of environment parameters** through external probes.

## RCD **testing**

- Test on general, selective and delayed RCDs type A, AC up to 1A and B up to 300mA.
- · Test on RCDs with external toroidal transformer and test current up to 10A\*.
- Test mode x½, x1, x2, x5 and AUTO to make 6 test sequences.
- Ramp: measurement of real tripping current. \*with optional accessory RCDX10.

## Insulation resistance

- AUTO function
- Rapid setting of limit values and test voltages through virtual keyboard.
- Setting of Timer for the test
- Test voltage 50, 100, 250, 500, 1000 VDC

## **Continuity of protection** conductors with 200mA

- Calibration of measuring cables
- Rapid setting of **limit values** through virtual keyboard.
- Setting of **Timer for the test**

## Measurement of environmental parameters through external probes

Using external transducer it is possible to measure the following environmental parameters

- Air temperature in °C, °F and RH%
- Air relative humidity
- Illuminance with ranges 20/2k/20kLux




Selection of RCD type and tripping current



with external toroidal transformer



Selection of tripping current on RCDs Setting of RCD delayed time



Ramp test result on RCD

40 ms

22.5 mA

22-07-2013 14:32



Selection of test voltage and minimum limit value



mode



Selection of AUTO or TIMER measuring Insulation measurement outcome



Negative outcome

**≃** AUX



Selection of maximum resistance value



Selection of AUTO or TIMER measuring mode

22-07-2013 14:32

**≠**AUX



Lux(20) Lux(20k)

Selection of measurement type



Real time display of temperature measurement



Real time display of LUX measurement



# Measurement of phase sequence SEQ

- Check of phase sequence with 1 or 2 terminals.
- Check of phase compliance.

# Measurement of leakage currents

Leakage current can be measured with external clamp **HT96U** (optional).

## **Evolution of saving.**

- · Virtual keyboard to enter comments.
- Saving on file structure.
- New detailed reports with TopView software.

## HTanalysis<sup>™</sup> and HTCloud<sup>™</sup>

App HTanalysis will change your working concept.

During testing you can:

- Dictate comments orally
- Associate a picture or a video to each measurement
- Review and customize your measurements

 $\label{eq:htcloud} \textbf{HTCloud} \ \textbf{will} \ \textbf{enable} \ \textbf{you} \ \textbf{to} \ \textbf{share} \ \textbf{yourmeasurements} \\ \textbf{with} \ \textbf{everybody}.$ 













Entering comments on measurements



Transfer of data to PC by TopView software





## **Advanced Loop**

Testing of MCBs, fuses and cable sizing.

## For the first time ever.

For the first time you will be able to check whether a complex system is working in compliance with standards. **HT enriched loop measurement** including functions and tests which were earlier possible just thanks to project-oriented calculations.

## The rules of the game? We know all the answers.

In order to protect power lines, IEC/EN61557-1 standards require designers to size the installation to grant:

- protection against indirect contacts
- · protection against short circuits.

MacrotestG3 is quite familiar with standards and is capable of directing you in solving any problem.

## Just challenge us.

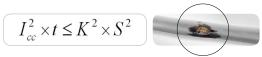
- > STD Line impedance measurement between L-N, L-L, L-PE and calculation of prospective short circuit current.
- > 12t Testing of MCB against short circuit thermal effect.
- **kA** Testing of MCB tripping power.
- 🕨 ត្រាំ Testing of MCB against indirect contacts (TT-TN-IT systems).
- > XTN Testing of MCB tripping time.

All the a.m. measurements can be also effected with high resolution (0.1m $\Omega$ ) using IMP57 (optional accessory).

## No more guessing.

> |2t Testing of MCB against short circuit thermal effect.

Are cables suitably sized to support short circuit currents? Is MCBs' tripping time short enough to safeguard your cables? MactrotestG3 will direct you in solving those problems. After setting the type of MCB/fuse, of cable section and conductor material you will be advised of line protection according to the following relation:




Where, according to standards, K represents the conductor material while S is the cable section.

KA Testing of MCB tripping power.

Is the short circuit current calculated in every point of the line suitable? If yes your MCB is correctly sized.

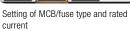














Selection of material type and conductor section



## **,** 📶

## Testing of protection against indirect contacts (TT-TN-IT systems)

When an earth fault occurs masses can become potentially dangerous as long as protection trips out. The instrument checks that danger does not overcome the limits set by the standards. For example in a TN system after setting the curve type and tripping time of MCB the instrument calculates short circuit current with positive outcome if MCB trips out before contact voltage becomes dangerous.

> XTV Testing of MCB tripping time.

If MCBs comply with tripping times provided by the standards the instrument will indicate positive outcome.

## **Earth Resistance**

## Any kind of installation.

Earth resistance with 2- or 3-pole volt-ampere method in TT, TN and IT systems

After setting the distribution system (TT, TN, IT) the instrument can check the requisites provided by the standards IEC/EN61557-1 for protection against indirect contacts with positive outcome in case of compliance.

## Watchword: make it easier.

In TN systems after setting maximum earth fault current **Ig** and tripping time for medium voltage protections (data provided by the Electricity Board) the instrument calculates contact voltage **Utp** after measuring earth resistance comparing it with EN50522's data. If outcome is **OK!** the user does not need to carry out step and contact voltage measurement.

## More than one earth.

In addition to volt ampere method other testing modes can be adopted as follows:

- Stackless earth ground resistance measurement with T2100 (optional)
  MacrotestG3 adopts an innovative method for earth resistance measurement eliminating the worry of finding a place for auxiliary earth rods. Earth resistance measurement will be easier thanks to an algorithm HTEarth storing all measurements effected with clamp T2100 and calculating earth resistance value without disconnecting rods.
- Non-trip earth loop impedance measurement
  It measures earth resistance and contact voltage without causing protections tripping in systems with neutral and without neutral.
- > Soil resistivity
  It measures soil resistivity (P) with 4-pole Wenner method.







Positive outcome of measurement



Earth resistance measurement by Volt-ampere method







Measurement with clamp T2100



## Power and Load Analysis

- > Single Phase and Three Phase balanced systems
- Voltage, Current and frequency measurement
- Active power, reactive power and apparent power measurement
- Cosphi, power factor measurement
- > THD% and Harmonics analysis up to 25th





↑06-19-2012 11:35PM

Power Analysis

## Harmonics Analysis up to 25t

## Tech specs

#### Continuity with 200mA

Measuring range:  $0.01\Omega \div 99.9\Omega$ Accuracy:  $\pm (5.0\% \text{ reading} + 3 \text{ digits})$ Test current:  $> 200 \text{mA} (R \le 2\Omega)$ Open circuit voltage: 4V ≤ V<sub>o</sub> ≤ 12V

#### **Insulation resistance**

Test voltage: 50, 100, 250, 500, 1000VDC Measuring range:  $0.01M\Omega \div 99.9M\Omega$  (50V)  $0.01M\Omega \div 199.9M\Omega (100V)$  $0.01M\Omega \div 499M\Omega$  (250V)  $0.01M\Omega \div 999M\Omega$  (500V)  $0.01M\Omega \div 1999M\Omega$  (1000V)

Basic accuracy:  $\pm (2.0\% \text{ reading} + 2 \text{ digits})$ 

Test current:  $> 1 \text{ mA} \text{ on } 1 \text{k}\Omega \text{ x Vnom } (50,100,250,1 \text{kV})$ 

> 2.2mA on 230k $\Omega$  @ 500V

Short circuit current: <6.0mA for each test voltage

#### Line/Loop Impedance (L-L, L-N, L-PE)

Measuring range:  $0.01\Omega \div 199.9\Omega$ 

Resolution:  $0.01\Omega$  min  $(0.1m\Omega)$  with optional accessory IMP57)

Accuracy:  $\pm (5.0\% \text{ reading} + 3 \text{ digits})$ 

Test voltage: 100÷265V (L-N) / 100÷460V (L-L), 50/60Hz Maximum test current: 5.81A (@265V); 10.10A (@457V)

Selectable MCB protections: curves B, C, D, K Selectable fuse protections: type aM and gG

Insulating material (test I2t): PVC, butyl rubber, EPR, XLPE

#### Earth resistance and ground resistivity

Measuring range R:  $0.01\Omega \div 49.99k\Omega$ Measuring range:  $\rho$  0.60 $\Omega$ m÷3.14M $\Omega$ m Accuracy:  $\pm (5.0\% \text{ reading} + 3 \text{ digits})$ Test current: 10mA, 77.5Hz Open circuit voltage: <20Vrms

#### **RCD** tripping time and current

RCD type: AC (\(\sigma\), A (\(\sigma\)), B, General (G), Selective (S), Delayed (R) RCD rated currents: 10, 30, 100, 300, 500, 650, 1000mA Relays: 0.3..10A (with optional accessory RCDX10) L-N, L-PE voltage: 100V ÷ 265V, 50/60Hz ± 5% Half sine-wave test current: 0°, 180° Tripping time accuracy:  $\pm (2.0\% \text{ reading} + 2 \text{ digits})$ Test current multipliers: x1/2, x1, x2, x5

Tripping current range: (0.3 ÷ 1.1) Idn (AC, A, B) Tripping current accuracy: 5%ldn (10mA - 650mA)

#### Non-trip earth loop impedance

L-N, L-PE voltage range:  $100V \div 265V$ ,  $50/60Hz \pm 5\%$ Measuring range:  $0.01\Omega \div 1999\Omega$  (systems with neutral)  $1\Omega \div 1999\Omega$  (systems without neutral)

Accuracy:  $\pm (5.0\% \text{ reading} + 3 \text{ digits})$ 

Test current: <15mA

#### **Contact voltage Ut**

Measuring range: 0 ÷ Utlim (Utlim = 25V o 50V)

Accuracy:  $\pm (5.0\% \text{ reading} + 3V)$ 

#### 1 terminal phase sequence

L-N, L-PE voltage range: 100V ÷ 265V, 50/60Hz ± 5% Measurement type: contact on metal parts (no insulating material)

#### Leakage current (with clamp HT96U)

Measuring range: 2mA ÷ 999mA

Resolution: 1mA

Accuracy:  $\pm (5.0\% \text{ reading} + 2 \text{ digits})$ 

#### Measurement of environmental parameters (with optional probes)

Air temperature (°C/°F): -20.0 ÷ 60.0 °C / -4.0 ÷ 140.0 °F

Relative humidity: 0% ÷ 100%RH Illuminance (Lux): 0.001lux ÷ 20klux Accuracy: ±(2.0% reading + 2 digits)

#### Measurement of main parameters and harmonics (PQA)

	AC TRMS Voltage	
Range (V)	Resolution (V)	Accuracy
15.0÷459.9	0.1 V	$\pm$ (1.0%rdg + 1dgt)

Allowed crest factor  $\leq$  1,5 • Frequency 42.5  $\div$  69.0 Hz

	Frequency	
Range (Hz)	Resolution (V)	Accuracy
42.5÷69.0	0.01 V	$\pm$ (2.0%rdg + 2dgt)

Allowed voltage: 15.0 ÷ 459.9V • Allowed current: 5%FS clamp ÷ FS clamp

AC TRMS Current				
FS clamp	Range (A)	Resolution (A)	Accuracy	
≤10A	5% FS ÷ 9.99	0.01	1 mb /1 00/ mlm . Odml)	
10A ≤ FS ≤ 200	5% FS ÷ 199.9	0.1	1ph: $\pm$ (1.0%rdg + 3dgt) 3ph: $\pm$ (2.0%rdg + 5dgt)	
200A ≤ FS ≤ 3000	5% FS ÷ 2999	1	3p11. ±(2.0 /61ug + 3ugi)	

Range:  $5 \div 999.9 \text{ mV} \cdot \text{Values under 5mV}$  are zeroed  $\cdot$  Allowed crest factor  $\leq 3 \cdot \text{Frequency}$ :  $42.5 \div 69.0 \text{ Hz}$ 

Active Power (@ 230V in 1Ph systems, 400V in 3 Ph systems, cosphi=1, f=50.0Hz)			
FS clamp	Range (kW)	Resolution (kW)	Accuracy
≤10A	0.000 ÷ 9.999	0.001	1ph . (0.00/rdg . Edgt)
10A ≤ FS ≤ 200	0.00 ÷ 999.99	0.01	1ph: ±(2.0%rdg + 5dgt)
200A ≤ FS ≤ 1000	0.0 ÷ 999.9	0.1	$3ph: \pm (2.5\%rdg + 8dgt)$
1000A ≤ FS ≤ 3000	0 ÷ 999.9	1	

Reactive Power (@ 230V in 1Ph systems, 400V in 3 Ph systems, cosphi=0, f=50.0Hz)			
FS clamp	Range (kVAr)	Resolution (kVAr)	Accuracy
≤10A	0.000 ÷ 9.999	0.001	
10A ≤ FS ≤ 200	0.00 ÷ 999.99	0.01	1ph: $\pm (2.0\% \text{rdg} + 7 \text{dgt})$
200A ≤ FS ≤ 1000	0.0 ÷ 999.9	0.1	3ph: $\pm$ (3.0%rdg + 8dgt)
1000A ≤ FS ≤ 3000	0 ÷ 999.9	1	

## Power Factor (@ 230V in 1Ph systems, 400V in 3 Ph systems, f=50.0Hz)

Range	Resolution	Accuracy	
0.70 4.00 0.70	0.04	$\pm (4.0\% rdg + 10dgt)$ if I $\leq 10\% F$	
0.70c÷1.00÷0.70i	0.01	$\pm$ (1.0%rdg + 7dgt) if I >10% FS	

## Voltage Harmonics (@ 230V in 1Ph systems, 400V in 3 Ph systems, f=50.0Hz)

 Range (%)
 Resolution (%)
 Order
 Accuracy

  $0.1 \div 100.0$  0.1  $01 \div 25$   $\pm (5.0\% \text{rdg} + 5 \text{dgt})$ 

Frequency of fundamental:  $42.5 \div 69$  Hz, DC accuracy not declared.

	Current Harmon	ics (f=50Hz	2)
Range (%)	Resolution (%)	Order	Accuracy
		01÷9	$\pm$ (5.0%rdg + 5dgt)
$0.1 \div 100.0$	0.1	10÷17	$\pm$ (10.0%rdg + 5dgt)
		18÷25	$\pm$ (15.0%rdg + 10dgt)

## **General specifications**

Power supply	6x1.2V rechargeable type AA NiMH or 6x1.5V type AA alkaline
Battery life	> 550 test (alKaline)
Display	320x240 resistive color LCD with touch screen
Memory	999 locations, 3 marker levels
PC interface	optical/USB and Wi-Fi
Dimensions (L x D x H)	225 x 165 x 75 mm / 8.8 x 6.5 x 2.9 in
Weight (including batteries)	1.2 kg / 2.5 lb
Safety	IEC/EN61010-1, double insulation
Pollution degree	2
Mechanical protection	CAT III 240V, max 415V among inputs
Reference standards	IEC/EN61557-1-2-3-4-5-6-7
Working temperature	0°÷ 40°C / 32°÷104°F
Working humidity	<80%RH
Storage temp.	-10°÷ 60°C / 14°÷140°F
Storage humidity	<80%RH

#### MACROTEST G3

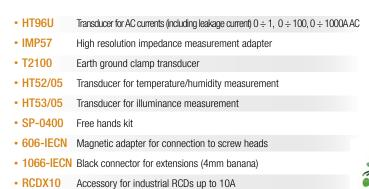
## Standard accessories

- C2033X 3-banana to Shuko plug cable
- KITGSC5 Kit including 4 cables, 4 alligator clips and 2 test leads
- KITTERRNE Soft carrying bag containing 4 cables and 4 earth rods
- PR400 Remote switch probe
- PT400 Stylus
- BORSA2051 Soft carrying bag
- TOPVIEW2006 PC software and optical-to-USB connection cable C2006
- YABAT0003000 Rechargeable NiMH battery 1.2V, AA, 6 pcs
- YABAT0004000 External battery charger for 8 pcs. type AA batteries
- · Quick user's guide
- User's manual on CD-ROM
- Calibration certificate ISO9000



T2100

## **Optional** accessories





225 mm

--165 mm

MATT // MACROTESTOR

-----75 mm -----

## Crosstable

\* With IMP57 optional accessory

\*\* With T2100 optional accessory

Functions	<b>MACROTEST G3</b>	COMBI G2
Insulation with 50, 100, 250, 500, 1000VDC test voltage	•	•
Continuity of earth conductors with 200mA	•	•
Earth resistance with 2-wire and 3-wire methods	•	
Earth resistance with clamp	•**	
Ground resistivity with 4-wire methods	•	
Global earth resistance without RCD's tripping	•	•
Line/Fault impedance, Phase-Phase, Phase-Neutral, Phase-PE	•	•
Line/Fault impedance, Phase-Phase, Phase-Neutral, Phase-PE with high res. (0.1 m $\Omega$ )	•*	•*
Prospective short circuit/fault current	•	•
Contact voltage	•	•
General, Selective and Delayed RCD's tripping time	•	•
RCD's test current type A, AC max 1A and B type max 300mA	•	•
Test on earth leakage delay testers RCD up to 10A	•	•
RCD trip out current (Ramp test)	•	•
Phase sequence indication	• ***	• ***
Main lines percentage voltage drop measurement	•	•
Test with remote probe (with PR400, optional accessory)	•	•
Leakage current (with HT96U optional accessory)	•	•
Measurement of electrical parameters (V, A, W, VAR, VA, Wh, cosphi)	•	•
V, A harmonic analysis up to $49^{\mbox{\tiny th}}$ order and THD% calculation	• (1) (25 <sup>a</sup> )	• (1) (25 <sup>a</sup> )
Measurement of environmental parameters (with HT52/05 e HT53/05 optional probes)	• (1)	• (1)
Help on line	•	•
Internal memory to save measures	•	•
Optical/USB ports for PC connection	•	•
Built-in Wi-Fi communication interface	•	•

\*\*\* With RCDX10 optional accessory



225 mm

(1) Single Phase and Three Phase balanced systems





# Power analysis and energy saving evolve. In one finger.



383 parameters recorded simultaneously



Suitable to any environment



Self-powered





Wi-Fi and USB



HTanalysis App for iOS™ and Android™



Share.
Any style,
place and time\*



Multimedia notes



100%
"Made in Italy"
technology
and quality

- > Turn your smartphone or tablet into the most advanced power and energy consumption analyzer in the world.
- 3 system types: Single-phase, 3-wire Three-phase, 4-wire Three-phase.
- Easy to set up directly from Smartphone or Tablet.
- **Technology and straightforwardness.** Immediate display of all recordings and simple analysis thanks to rapid gestures and detailed zoom on all quantities.

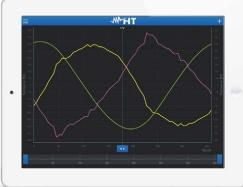
- **Real Time**. Instant display of all wave forms, harmonics, vector diagrams and summary function for a prompt reading of the most important parameters.
- **Energy saving**. Discover absorption capacity of all your equipment with one click and save energy.
- 383 parameters which can be displayed simultaneously.
- **Jump function**. Relation between time and frequency domains or between power and energy consumed available instantly.

<sup>\*</sup> Using HTanalysis App for iOS™ or Android™ on Tablet or Smartphone. The App can be downloaded for free on AppStore™ or Playstore™



## Live. Real time analysis.

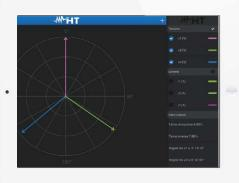
Using Wi-Fi connection you can display wave forms, vector diagrams, harmonics and all electrical parameters for each phase on your tablet/smartphone/PC.







Current and voltage harmonics



Voltage and current vector diagram



## Zoom, Zoom, Zoom! Enlarge, jump, analyze. Two fingers needed.

**PQA820** helps to dispel the myth that recording analysis is quite complex. **App HTanalysis** makes it simple and clear.

Using **ZOOM Functions** you can thoroughly display all the recorded quantities. **JUMP Function** permits to display harmonics in any recording step just by clicking on the quantity.

## Unstoppable.

## UNLIMITED battery life.

PQA820 gets self-powered during measurement recordings. This features eliminates all problems related to limited life of standard batteries so avoiding employment of external power supplies.





Zoom on voltage and current drop.



**Jump Function** 

1. Click on arrow close to the value under test.



Jump Function

2. Go to real time harmonic values

HTanalysys App can be downloaded for free on AppStore  $^{\text{TM}}$  or Playstore  $^{\text{TM}}$ 

# We see everything.

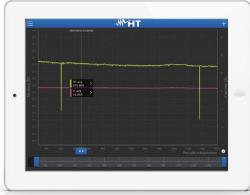
PQA820 is capable of recording 383 parameters simultaneously on THREE-PHASE and SINGLE-PHASE 3 or 4 Wire systems. Thanks to softwares TopView and HTAnalysis (App for tablet and smartphone) you can display the tracking of all the recorded quantities, which can be selected from menu such as: voltages, currents, frequencies and powers, THD%, harmonics up to 49th, cosphi and voltage breaks. Trouble-shooting and pre-emptive service have never been achieved so easily and immediately.

## IP65. Rain doesn't scare us.

**PQA820** is not afraid of the weather. Thanks to its heavy-duty and waterproof case the instrument is well protected and can be used in any environment.

# We work, you save up.

PQA820 is capable of recording all active, reactive and apparent powers over a long period, comparing them with cosphi, THD%, harmonics and power factor. Reduction of energy dissipation will be possible thanks to the HTanalysis App.



Tracking of the main quantities.



Harmonics up to 49th.



Tracking of all harmonics.



IP65 - Waterproof and resistant to extreme weather conditions

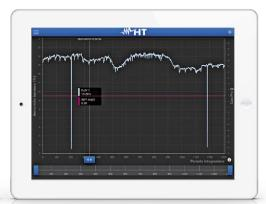




Tracking of powers.



Jump function to check how much energy was consumed.



Example of analysis on THD% and power factor.



## **Functions**

- DC/AC TRMS voltage (4 inputs)
- · DC/AC TRMS current (4 inputs)
- · DC and AC active, reactive, apparent power
- · Active, reactive, apparent energy
- · Power factor and cosPhi
- Analysis of voltage/current harmonic up to 49th order
- · Voltage anomalies (sag, swell) with 10 ms resolution
- · Voltage unbalance
- LED indication of phase sequence
- Frequency
- Parameter data table, graphs, harmonic histograms, voltage and current phasors with PC or iPad/iPhone and Android device connection
- Max 383 parameters simultaneously selectable
- · Recording with integration period ranging between 5s and 60 min

## **Electrical** Specifications

#### **AC TRMS Voltage**

Measuring range:  $10.0V \div 265.0V (L-N)$  $50.0 \div 460.0V (L-L)$ 

Basic accuracy:  $\pm (0.5\% \text{ reading} + 0.2\text{V})$ 

Frequency: 42.5Hz ÷ 69.0Hz

#### Voltage anomalies (sags, swells)

Measuring range: 15.0V ÷ 265.0V (L-N)
Basic accuracy: ±(1.0% reading + 2 digits)

Time resolution: 10ms @ 50Hz Time accuracy: ±1/2 period

#### **AC/DC TRMS Current – Standard transducer (STD)**

Transduced voltage range: 5.0mV ÷ 9999mV

Resolution: 0.1 mV

Basic accuracy:  $\pm (0.5\% \text{ reading})$ Frequency:  $42.5\text{Hz} \div 69.0\text{Hz}$ 

#### DC and AC Active, Reactive, Apparent power

Measuring range: 0.000 ÷ 9999 kW/kVAR/kVA

Resolution: 0.001 kW/kVAR/kVA Basic accuracy: ±(0.7% reading)

#### **Active, Reactive energy**

Measuring range: 0.000 ÷ 9999 kW/kVAR/kVA

Resolution: 0.001 kW/kVAR/kVA Basic accuracy:  $\pm (0.7\% \text{ reading})$ 

#### Power factor (Cosphi)

Measuring range: 0.20 ÷ 1.00 Resolution: 0.01

Basic accuracy: 0.6° ÷ 1.0°

#### **Voltage/Current harmonics**

Range: DC ÷ 49th order Resolution: 0.1V / 0.1A

Basic accuracy: ±(5.0% reading + 2 digits) for DC ÷ 25th order

Frequency: 42.5Hz ÷ 69.0Hz

## **General** Specifications

#### Simultaneously recorded parameters

- Line to Neutral and Line to Line voltages, DC voltage
- · Voltage anomalies (sags, swells)
- Line current, Neutral current, DC current
- · Voltage/Current harmonics
- Phase and total Active, Reactive, Apparent power
- Phase and total power factor and cosphi
- Phase and total Active energy (class 2 EN61036)
- Phase and total Reactive energy (class 3 IEC1268)
- Maximum number of selectable parameters: 383
- Maximum number of voltage anomalies: 65530
- Integration period: 5, 10, 30s, 1, 2, 5, 10, 15, 60 min
- Recording duration: > 30 days (IP = 10 min)
- Power supply: rechargeable Li-ION battery
- External power supply: 100 ÷ 415V, 50/60 Hz
- PC interface: USB and WiFi
- Dimensions (L x D x H): 245 x 210 x 110mm 9.6 x 8.3 x 4.3in
- Weight (including batteries): 1.5 kg / 3.3lb
- Safety: IEC/EN61010-1, double insulation
- Pollution degree: 2
- Mechanical protection: IP65
- Measuring category: CAT IV 300V, max 415V among inputs
- · Reference standards: EN50160
- Working temperature: 0° ÷ 40°C / 32° ÷ 104°F
- Working humidity: <80%RH
- Storage temperature: -10° ÷ 60°C / 14° ÷ 140°F
- Storage humidity: <80%RH</li>





## **Standard** accessories

- KITMPPACW Set of 4 measuring cables
- KITMPPACC Set of 4 alligator clips
- 606-IECN Adapters with magnetic ends, 4 pcs.
- HTFLEX33L 0÷100A, 0÷1000A AC flexible clamp, 174mm, 4 pcs.
- TOPVIEW2007 PC Windows software + USB cable
- BORSA2051 Carrying case
- Quick user's guide
- User's manual on CD-ROM
- Calibration certificate ISO9000



## **Optional** accessories

• HP30C2 Clamp transducer AC 200-2000A/1V,

diameter 70mm

• HT96U Clamp transducer AC 1-100-1000A/1V,

diameter 54mm

• HT98U Clamp transducer DC 1000A/1V, diameter 50mm

• HP30D1 Clamp transducer DC 1000A/1V, diameter 83mm

• HT903 Box 3 x 1-5A/1V for connection to external CTs

• ACONBIN Adapter for clamp transducer



## **Crosstable**

Functions	PQA 820	PQA 819
AC TRMS voltage in single phase/trhree phase plants	•	•
AC TRMS current in single phase/trhree phase plants	•	•
Power/Energy Active, Reactive and Apparent	•	•
Cosphi and Power Factor	•	•
DC voltage, current, power	•	•
Neutral current	•	
Voltage Dips and Swells on 10ms	•	
Voltage unbalance (NEG%, ZERO%)	•	
Measurements by external CTs and VTs	•	•
Voltage/current waveforms	• (On mobile device)	• (On mobile device)
Voltage/current harmonic histograms and THD% calculation	• (On mobile device)	• (On mobile device)
Voltage/current vectorial diagram	• (On mobile device)	• (On mobile device)
Recording analysis with selectable integration period IP	• (5s-60m)	• (5s-60m)
Max number of selectable parameters for simultaneous recording	383 (Fixed)	44 (Fixed)
Voltage/current harmonic analysis up to 49th order	•	• (Real time)
THD% voltage/current recording	•	•
Voltage anomalies (sags, swells) from 10ms (@50Hz)	•	
Recording duration indication	• (On mobile device)	• (On mobile device)
Battery	Li-ON	Li-ON
Auto Power Off	•	•
Durata indicativa memoria (in giorni@PI=15min@max num parametri)	30 (PI=10min)	230 (PI=15min)
PC interface	USB/WiFi	USB/WiFi
Contextual help at display on each screen	• (On mobile device)	• (On mobile device)
Saving of recordings and snapshots	• (On mobile device)	• (On mobile device)
Dimensions (LxWxH) mm	255x200x115	255x200x115
Weight (batteries included)	0,7 Kg	0,7 Kg
Safety in compliance with IEC/EN61010-1	•	•

# **Diensten van EURO-INDEX**

EURO-INDEX is fabrikant, importeur en distributeur van diverse A-merken op het gebied van test- en meetinstrumenten. Daarnaast leveren wij een groot aantal diensten om het gebruik van deze instrumenten in uw bedrijfsvoering te optimaliseren. Dit omvat uiteraard onderhoud, reparatie en kalibratie van de instrumenten, maar ook kennisdeling via de EURO-INDEX Academy en verhuur van instrumenten.

#### **Geautoriseerd Service Centrum**

EURO-INDEX b.v. is van alle vertegenwoordigde merken een Geautoriseerd Service Centrum. Dit betekent dat uw instrumenten worden behandeld door technici die zijn opgeleid door de fabrikant en beschikken over de juiste gereedschappen en software. Er worden uitsluitend originele onderdelen toegepast en de garantie van uw instrument, evenals de certificering (ATEX, EN50379, etc.) blijven intact.

#### Kalibratielaboratorium

Ons moderne service- en kalibratielaboratorium beschikt over een RvA accreditatie naar NEN-EN-ISO/IEC 17025. Deze accreditatie geldt voor grootheden, zoals gespecificeerd in de scope bij accreditatienummer K105.



Kijk voor een overzicht van al onze diensten op euro-index.nl/diensten



#### **Mobiele Service**

Naast de vaste kalibratielaboratoria in Capelle aan den IJssel en Zaventem beschikken wij ook over laboratoria op wielen met de naam "Mobiele Service". Dit biedt vertrouwde service en kwaliteit, bij u voor de deur!

#### KWS®

KWS® is een uniek servicesysteem voor uw meetinstrumenten met periodiek onderhoud en kalibratie tegen vaste, lage kosten. Uw kalibratiecertificaten zijn digitaal beschikbaar via Mijn KWS (gratis webportaal en app).

## Verhuur van meetinstrumenten

- Uitgebreid assortiment
- Nauwkeurigheid aantoonbaar door actueel kalibratiecertificaat
- Deskundig advies
- Complete levering inclusief accessoires

### **EURO-INDEX Academy**

- Trainingen (individueel en klassikaal)
- Cursussen en workshops
- Demonstratie- en instructievideo's
- Whitepapers



Servicebalie



Onderhoud, reparatie en kalibratie



Cursussen en workshops



Mobiele Service

Wijzigingen voorbehouden EURO-INDEX® NL 24005



Rivium 2e straat 12 2909 LG Capelle a/d IJssel T: 010 - 2 888 000 F: 010 - 2 888 010 verkoop@euro-index.nl www.euro-index.nl





